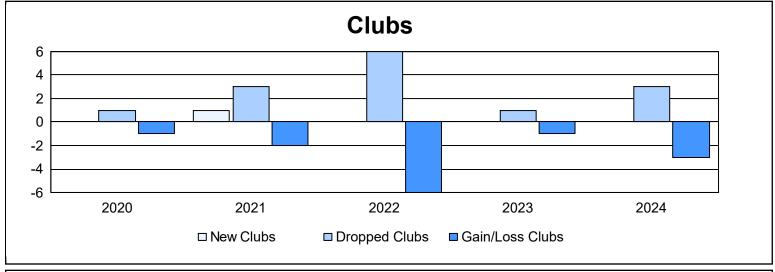
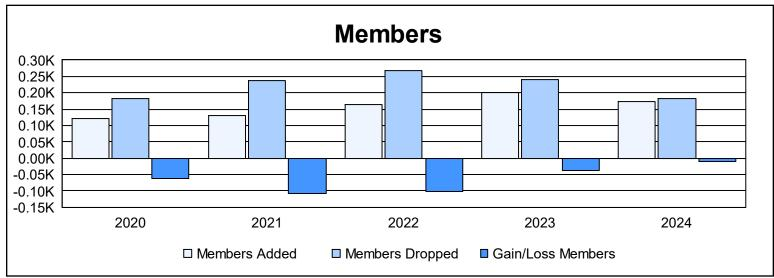
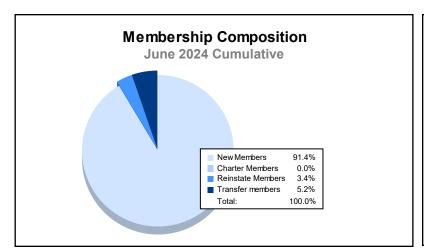
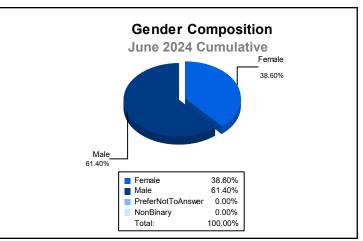
District C 1 As of June 2024 Cumulative

Year	New Clubs	Dropped Clubs	Gain/ Loss Clubs	New Members	Charter Members	Reinstate Members	Transfer Members	Total Member Added	Total Members Dropped	Gain/ Loss Members
2019-2020	0	1	-1	105	0	7	10	122	183	-61
2020-2021	1	3	-2	76	33	10	11	130	238	-108
2021-2022	0	6	-6	147	0	7	11	165	268	-103
2022-2023	0	1	-1	177	2	12	10	201	240	-39
2023-2024	0	3	-3	159	0	6	9	174	183	-9
Average	0	3	-3	133	7	8	10	158	222	-64









MBR0065 Page 2 of 2 8/14/2024 5:22:57PM